# Cost-effectiveness of Spa treatment for fibromyalgia: general health improvement is not for free

T. R. Zijlstra<sup>1,3</sup>, L. M. A. Braakman-Jansen<sup>2</sup>, E. Taal<sup>2</sup>, J. J. Rasker<sup>2</sup> and M. A. F. J. van de Laar<sup>1,2</sup>

**Objectives.** To estimate the cost-effectiveness of an adjuvant treatment course of spa treatment compared with usual care only in patients with fibromyalgia syndrome (FM).

**Methods.** 134 patients with FM, selected from a rheumatology outpatient department and from members of the Dutch FM patient association were randomly assigned to a 2½ week spa treatment course in Tunisia or to usual care only. Results are expressed as quality-adjusted life years (QALYs) for a 6-month as well as a 12-month time horizon. Utilities were derived form the Short Form 6D (SF-6D) scores and the visual analogue scale (VAS) rating general health. Costs were reported from societal perspective. Mean incremental cost per patient and the incremental cost utility ratio (ICER) were calculated; 95% confidence intervals (CIs) were estimated using double-sided bootstrapping.

**Results.** The data of 128 (55 spa and 73 controls) of the 134 patients (96%) could be used for analysis. Improvement in general health was found in the spa group until 6 months of follow-up by both the SF-6D (AUC 0.32 vs 0.30, P < 0.05) and the VAS (AUC 0.23 vs 0.19, P < 0.01). After 1yr no significant between-group differences were found. Mean incremental cost of spa treatment was €1311 per patient (95% CI 369–2439), equalling the cost of the intervention (thalassotherapy including airfare and lodging), or €885 per patient based on a more realistic cost estimate.

**Conclusions.** The temporary improvement in quality of life due to an adjuvant treatment course of spa therapy for patients with FM is associated with limited incremental costs per patient.

KEY WORDS: Fibromyalgia, Thalassotherapy, Exercise, Quality of life, Cost-Effectiveness.

# Introduction

Fibromyalgia (FM) is a syndrome characterized by chronic widespread musculoskeletal pain and increased tenderness to palpation [1]. Although the exact cause of FM is unknown, it is suggested that a combination of biological, psychological and social factors leads to pain amplification and central sensitization to peripheral stimuli [2]. Pain and other important features like sleep disturbance and fatigue all contribute to increasing disability and reduced quality of life [3]. Furthermore, FM is associated with increased health care consumption, significant productivity loss and considerable economic costs [4–6].

Until now, treatment results in FM are mostly unsatisfactory. Several forms and combinations of physical exercise and patient education have been shown to have positive effects, but effect sizes are often moderate, drop-out rates considerable and long-term effects unknown [6, 7].

In this century, health care policy will increasingly be based on cost-benefit ratios of new interventions. However, costeffectiveness of treatment programmes for FM has not been subject to study up till now [7]. In a previous publication, we concluded that a group programme of thalassotherapy, exercise and patient education (spa treatment) resulted in temporary improvement of FM symptoms and health-related quality of life [8]. This article addresses the health economic aspects of spa treatment compared with usual care in patients with FM. The cost-utility analysis was performed alongside the pre-randomized controlled trial.

Correspondence to: L. M. A. Braakman-Jansen, PhD, University of Twente, Institute for behavioural Research, Department of Psychology and Communication of Health and Risk (PCHR), PO BOX 217, 7500 AE Enschede, The Netherlands. E-mail: I.m.a.braakman-jansen@gw.utwente.nl

# Methods

# Design

The pre-randomized controlled clinical trial (RCT) has been described previously [8]. Outcome assessments were done at baseline and after 1, 3, 6 and 12 months. Costs were measured prospectively via monthly questionnaires filled out by the patients. In order to test group differences for costs at baseline, retrospective data about health care consumption and employment status over the past 6 months were collected as well. The study was approved by the Medical Ethical Committee of Medisch Spectrum Twente Hospital, Enschede, The Netherlands. All participants gave written informed consent.

# Patients

Patients with primary FM were included if they met the following criteria: a diagnosis of primary FM made by a rheumatologist, according to the ACR 1990 classification criteria [1]; age between 18 and 65 years; willingness to undergo an in-patient treatment of some weeks. Exclusion criteria were: secondary FM; comorbidity interfering with spa treatment; other serious comorbidity; dependency on a wheelchair or help from other people; current involvement in a legal procedure concerning disability or employment; recent spa treatment for musculoskeletal disorders; difficulty understanding Dutch.

#### Intervention

The Spa treatment (SPA) was given on the Island of Jerba, Tunisia. Three groups of up to 20 patients travelled to Jerba by air and stayed in a luxurious tourist hotel on a full-board basis for  $2\frac{1}{2}$  weeks, sharing rooms with a fellow patient. The treatment programme consisted of five elements: thalassotherapy, group exercise, patient education, recreational activities and relaxation.

Thalassotherapy was provided in a thalasso centre by qualified Tunisian staff. It consisted of seven 3 h sessions. The supervised group exercise (max. five patients per group) included seven 1 h sessions with various forms of low-impact aerobic exercise. The patient education programme consisted of seven sessions in groups of up to 10 patients, directed by the

<sup>&</sup>lt;sup>1</sup>Medisch Spectrum Twente Hospital, Department of Rheumatology, Enschede, <sup>2</sup>University Twente, Faculty of Behavioural Sciences, Department of Psychology and Communication of Health and Risk (PCHR), Enschede and <sup>3</sup>Isala Klinieken, Department of Rheumatology, Zwolle, The Netherlands.

Submitted 16 February 2007; revised version accepted 4 May 2007.

TABLE 1. Categories, methods and sources for valuation of unit costs

Cost categories	Unit of resource	Source of the estimate	Cost per unit €
Medical costs			
Spa treatment <sup>a</sup>	Total costs	Study registration	€1526
General practitioner	Number of visits	Cost manual of Oostenbrink et al. [13]	€17.05
Specialist	Number of visits	Cost manual of Oostenbrink et al. [13]	€50.05
Paramedical professionals	Number of visits	Cost manual of Oostenbrink et al. [13]	€18.90
Alternative medicine	Total costs	Patient-reported cost	
Hospitalization			
General hospital	Days admitted	Cost manual of Oostenbrink et al. [13]	€243
University hospital	Days admitted	Cost manual of Oostenbrink et al. [13]	€341
Prescription drugs	Kind and number of prescriptions	Pharmacotherapeutic Compass 2000 [24]	
Over-the-counter (OTC) drugs	Kind and total costs	Patient-reported cost	
Direct non-medical costs			
Travel costs for visit medical care			
Car	Number of kilometres	Cost manual of Oostenbrink et al. [13]	€0.11
Bus/train/taxi	Total costs	Patient-reported cost	
Professional domestic care	Hours of help	Cost manual of Oostenbrink et al. [13]	€18.20
Indirect non-medical costs			
Absenteeism from work	Number of days	Cost manual of Oostenbrink et al. [13]	€80.45
Paid household help	Total costs	Patient reported cost	000.40
Informal care	Hours of help	Cost manual of Oostenbrink <i>et al.</i> [13]	€8.83

<sup>a</sup>Spa treatment = 21/2 weeks of treatment in a Tunisian Spa resort, including thalassotherapy, supervised exercise and group education.

rheumatologist (T.R.Z.). Details of the intervention have been published before [8]. In the control group, patients continued to receive their usual care (UC) only.

#### Utility measurement

Utilities refer to preferences individuals or society may have for any particular health state [9] and value the health of the patient from 0 (as bad as death) to 1 (perfect health). For the present study, utilities were assessed in two different ways, using the RAND-36 and a visual analogue scale (VAS) for general health.

The RAND-36 [a validated Dutch version of the Short Form (SF)-36 health survey] measures general health status [10]. From the RAND-36, the SF-6D utility index was calculated [11]. The SF-6D reflects the general public's valuation of health states derived from the SF-36. General health was also measured with a 100 mm VAS. The VAS score ranges from 0 to 100: worst imaginable to best imaginable health.

#### Costs

Societal costs during the 1 yr follow-up period were assessed and valued in accordance to the Dutch guidelines for pharmacoeconomic research [12] including direct and indirect medical costs as well as indirect non-medical costs. Both FM-related and other costs were included, since it is sometimes difficult to distinguish one from the other.

Table 1 lists all direct and indirect costs that were included in the analysis, presenting the method of valuation, the cost price per unit and its source. Most cost prices were obtained from Dutch standard prices as described in the Dutch manual for costing by Oostenbrink *et al.* [13]. This manual was designed to increase standardization in costing methodology among studies. Prices of 1999 as stated in the cost manual of Oostenbrink *et al.* [13] were converted to the price level of the year 2000 using the price index rate for the Dutch health care sector of 2.6% (obtained from Statistics Netherlands).

The cost of the spa treatment programme was based on the costs of thalassotherapy, travel expenditures, accommodation and overhead costs including staff expenses. Total costs were estimated at  $\leq 1526$  per patient. A second calculation was made in which package deals because of group discount and 2007 airfares were taken into account. This way the total costs of spa treatment were estimated at  $\leq 1125$ . Both prices were applied in the analysis. Absenteeism from work was calculated by using the friction cost method. This method is based on the idea that the amount of production lost due to disease depends on the time span employers need to restore the initial production level. Hence, this method assumes that production losses are confined to the period needed to replace a sick worker. This 'friction period' is limited to a maximum of 123 days [13, 14]. Domestic help was classified into three categories. Professional domestic care (provided by professional home care organizations and reimbursed by health insurance), paid household help (privately paid, not reimbursed) and informal care (unpaid help from relatives or friends). Informal care was limited to a maximum of 28 h/week.

# Statistical analysis

Results are expressed as quality-adjusted life years (QALYs). QALYs are an accepted measure for resource allocation decisions involving different treatments and patient populations. A QALY is a composite index that includes effects in terms of both quality of life (utility) and the duration of time in such a health state [9]. Therefore, the time-integrated summary score, the area under the curve (AUC) of the utilities, was calculated to define the quality of life per period (0–6 months and 0–1 yr), based on the assumption that utilities followed a linear course over time between the assessments. Between-group differences in QALYs were analysed per period by Student's *t*-test for unpaired observations.

The costs are presented as arithmetic means ( $\pm$ s.D.) per patient per group. The between-group differences in resource use were analysed per period by Mann–Whitney U-test. Mean incremental costs per patient and study period were calculated and 95% CI were estimated using double-sided bootstrapping.

The incremental cost utility ratio (ICER) was calculated by dividing the extra costs for the intervention group by the extra QALYs derived from it. The ICER is expressed as costs per QALY gained. The 95% CIs of the ratios were estimated with bootstrapping. Costs and effects were not discounted as the time horizon of this study was less than 1 yr and no modelling beyond the observed period was done.

#### Results

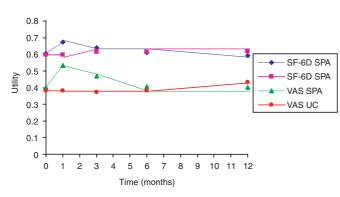
Data from 128 of the 134 patients (96%) could be used for analysis (55 SPA and 73 UC). The excluded patients (three from SPA and three from UC-group) completed <50% of the cost diaries. However, they did not differ from the study group

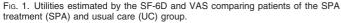
TABLE 2. Demographic characteristics and resource use 6 months prior to the study start of the 128 patients who completed the cost questionnaires: comparison between the spa treatment (SPA) and usual care (UC) group

	SPA (n=55)	UC (n=73)
Demographic characteristics		
Female (%)	95	96
Age (yrs) [median (range)]	48 (22-64)	47 (24–64)
Years since continuous symptoms onset [median (range)]	10 (2–35)	10 (1–42)
Educational level [median (range)] <sup>a</sup>	3 (1–6)	3 (1–6)
Employment status employed (%)	44	36
Health-related unemployment (%)	38	36
Other reasons for unemployment (%)	18	28
Paid work [h/week, mean (s.p.)]	23.8 (10.4)	21.3 (11.4)
Absenteeism from paid work [days, mean (s.b.)] <sup>b</sup>	30.5 (38.7)	12.8 (22.9)
Resource use over the 6 months prior to study s	start	
General practitioner (GP), visits [mean (s.p.)]	4.0 (4.3)	3.3 (2.7)
Specialists, visits [mean (s.p.)]	1.2 (2.2)	1.7 (2.5)
Paramedical professionals, visits [mean (s.p.)]	13.3 (15.1)	12.5 (16.1)
Alternative medicine (%)	35	30
Hospitalisation [days, mean (s.p.)]	4.5 (0.7)	5 (5.4)
Professional domestic care [h/week, mean (s.p.)]	0.5 (1.4)	0.5 (1.3)
Paid household help [h/week, mean (s.p.)]	0.5 (1.1)	0.8 (1.7)
Informal care [h/week, mean (s.b)]	4.5 (7.8)	4.1 (6.1)

<sup>a</sup>Maximum possible range is 1 (elementary school) - 6 (university).

<sup>b</sup>total days in 6 months; Differences between groups were not statistically significant (Mann-Whitney U-test).





with respect to sex, age or level of education. Table 2 presents the demographic characteristics of the patients who completed the study, and their resource use over the 6 months prior to the start of the study. The results of these retrospective data indicate no significant differences between the SPA group and the UC group in health care consumption, domestic help, employment status or absenteeism from paid work due to FM (Table 2).

# Quality of life

Results of utilities measured by the SF-6D and VAS are shown in Fig. 1. One and three months after the treatment SPA patients reported better quality of life, but this effect was not significant any more after 6 months. Furthermore, utility scores based on SF-6D were higher than those based on VAS general health.

Differences in time-integrated quality of life (QALYs) between groups and per period are shown in Table 3. Over the 6-month follow-up period, quality of life was higher in the SPA group, measured by the SF-6D as well as the VAS. The between-group difference in the AUC of the SF-6D was 0.02 (P < 0.05), and 0.04 (P < 0.01) based on the VAS-score. Over the 1 yr follow-up period no statistically significant between-group differences were found.

TABLE 3. Quality of life per period comparing patients of the spa treatment (SPA) and usual care (UC) group  $^{\rm a}$ 

Time horizon	SPA	UC	Difference
QALYs, estimated b	y the SF-6D		
0-6 months	0.32 (0.04)	0.30 (0.04)	0.02*
0–1 yr	0.61 (0.08)	0.61 (0.07)	0.00
QALYs, estimated b	v the VAS	( )	
0-6 months	0.23 (0.08)	0.19 (0.06)	0.04**
0–1 yr	0.42 (0.15)	0.39 (0.12)	0.03

 $^{a}\mbox{QALYs}$  indicate quality-adjusted life years: presented as the mean AUC (s.d.) during the study period.

\*P < 0.05; \*\*P < 0.01 for differences between groups (Student's *t*-test).

TABLE 4. Volumes of medical and non-medical resource use over the 0–6 month and 0–1 yr study period comparing patients of the SPA treatment (SPA) and usual care (UC) group<sup>a</sup>

		0–6 r	nonth		0-	1 yr	yr				
	ę	SPA		UC		PA	UC				
General practitioner (GP), visits	4.1	(3.8)	3.9	(3.9)	9.4	(7.4)	7.3	(5.6)			
Fibromyalgia (FM)-related	0.8	(1.1)*	1.7	(2.1)	4.1	(3.8)	3.9	(3.9)			
Specialists, visits	1.7	(3.0)	2.1	(2.5)	3.9	(5.6)	4.6	(4.5)			
Fibromyalgia (FM)-related	0.2	(0.7)*	0.6	(1.4)	0.4	(0.9)*	1.2	(2.4)			
Paramedical professionals, visits	13.0	(14.0)	11.0	(17.0)	25.7	(27.1)	22.3	(26.8)			
Hospitalization (days)	1.7	(7.0)	0.4	(1.8)	2.1	(7.2)	1.0	(2.7)			
Professional domestic care (h)	14.0	(35.0)	11.0	(28.0)	28.0	(71)	20	(56)			
Paid household help (h)	5.0	(16.0)**	21.0	(40.0)	13	(35)*	46	(83)			
Informal care (h)	84.0	(145.0)	71.0	(106.0)	169	(281)	152	(214)			

<sup>a</sup>Values are mean number (s.p.) per patient

 $^{*}P\!<\!0.05;\,^{**}P\!<\!0.01$  for differences between groups (Mann–Whitney U-test).

 $\mathsf{T}_{\mathsf{ABLE}}$  5. Comparison of absenteeism from work per period between the spa treatment (SPA) and usual care (UC) group in a subgroup of 57 patients with a paid job<sup>a</sup>

		0–6 m	nonth			0–1 yr					
	SPA	n=25	UC	n=29	SPA	n=26	UC n=31				
Mean number of work hours/week	22.2	(11.9)	17.8	(11.3)	21.5	(12.4)	17.4	(11.5)			
Absenteeism from work (days)	11.1	(17.1)	10.7	(25.8)	30.4	(38.9)	32.4	(55.8)			

<sup>a</sup>Values are mean number (s.p.) per patient.

Differences between groups were not statistically significant (Mann-Whitney U-test).

# Costs

The volumes of health care and non-health care utilization during the 6-month and 1 yr follow-up period are listed in Tables 4 and 5. After 6 months of follow-up a small difference in favour of the SPA group was observed in the number of FM-related visits to general practitioners and specialists (P < 0.05). After 1 yr, this difference was only statistically significant for the number of visits to a specialist (P < 0.05).

The number of hours of domestic care was lower in the SPA group than in the UC group (5 vs 21 h; P < 0.01) after 6 months of follow-up. After 1 yr this difference was still statistically significant (P < 0.05).

In the subgroup of patients with a paid job at study start, no between-group differences were found over both follow-up periods with respect to the mean number of sick days due to FM (Table 5).

TABLE 6. Mean total costs per patient	between the SPA treatment (SPA)	and usual care (UC)	group per study period <sup>a</sup>

		0–6 months						0–1 yr				
Medical costs		( <i>n</i> =55) n (s.d.)	· · · ·	n=73) n (s.d.)	Differe	ence (95% CI) <sup>b</sup>		( <i>n</i> =55) n (s.d.)	· ·	n=73) n (s.p.)	Differ	ence (95% CI) <sup>b</sup>
Spa treatment <sup>c</sup> General practitioner Fibromyalgia-related, visits GP Specialist Fibromyalgia-related, visits Specialist Paramedical professionals Alternative medicine Hospitalization Medication Fibromyalgia-related, medication <sup>d</sup> Other medication Total medical costs (including SPA treatment)	1526 71 14 86 10 241 12 394 183 55 128 2512	(0) (65) (19) (150) (269) (269) (294) (99) (269) (1186)	0 67 29 106 32 211 45 605 172 51 121 1207	(0) (67) (126) (69) (325) (106) (2,518) (225) (98) (206) (2700)	$1526 \\ 4 \\ -15 \\ -20 \\ -22 \\ 30 \\ -33 \\ -211 \\ 11 \\ 4 \\ 7 \\ 1305$	267–2083	1526 160 71 198 18 486 31 567 383 124 259 3350	(0) (127) (65) (279) (48) (511) (82) (1326) (557) (195) (500) (1696)	0 124 67 232 61 422 80 827 335 109 226 2020	(0) (95) (67) (226) (121) (506) (166) (2640) (391) (193) (342) (2988)	$1526 \\ 36 \\ 4 \\ -34 \\ -43 \\ 64 \\ -49 \\ -260 \\ 48 \\ 15 \\ 33 \\ 1330$	-35 to 2390
Direct non-medical costs Travel costs for visit medical care Professional domestic care Indirect non-medical costs Absenteeism from work Paid household help Informal care	16 248 405 45 189	(23) (643) (1019) (153) (326)	21 194 331 191 161	(43) (518) (1285) (364) (238)	5 54 75 –146 28		39 510 1135 120 385	(61) (1288) (2385) (313) (656)	39 367 944 410 341	(75) (1019) (2342) (751) (481)	0 143 191 -290 44	
Total societal costs (excluding SPA treatment) Total societal costs (including SPA treatment)	903 1889 3415	(326) (1168) (1714) (1714)	898 2105 2105	(238) (1534) 3967) (3967)	28 7 –216 1311	-644 to 633 -1974 to 869 -369 to 2439	2188 4013 5539	(856) (2629) (3333) (3333)	2102 4122 4122	(481) (2897) (5048) (5048)	44 86 –109 1417	-1189 to 1297 -2202 to 1596 -593 to 3156

<sup>a</sup>Values are mean (s.p.) costs per patient in Euro

<sup>b</sup>Double-sided bootstrapping.

<sup>c</sup>Spa treatment = 2½ weeks of treatment in a Tunisian Spa resort, including thalassotherapy, supervised exercise and group education.

<sup>d</sup>Fibromyalgia-related medication = NSAIDs, analgesics and antidepressants; other drugs = gastrointestinal drugs, vitamins, homeopathic and other.

Mean total costs per patient and treatment group are listed in Table 6. Mean total costs from societal perspective were  $\in$ 3415 per patient for the SPA group and  $\notin$ 2105 for the UC group after 6 months of follow-up. The mean incremental costs were  $\notin$ 1311 per patient (95% CI  $-\notin$ 369 to 2439), balancing the costs of the intervention (thalassotherapy including airfare and lodging). Based on the more realistic cost estimate of  $\notin$ 1125 for the spa treatment programme, the mean incremental costs would be  $\notin$ 885 per patient (95% CI  $-\notin$ 381 to 1790) (data not shown).

# Cost-utility

The incremental cost-utility ratio (ICER based on the AUC of the VAS) after 6 months of follow-up was  $\leq 1311/0.04 = \leq 32775$  $(95\% \text{ CI} - 375\,000 \text{ to } 273\,000)$  per QALY gained. The uncertainty around the ratio was estimated by bootstrapping and is presented graphically by the cost-utility plane (Fig. 2). This plane shows in which quadrant of the plane the 'population' ratio is to be expected. The 95% confidence region surrounding this point estimate spanned all four quadrants of the incremental costeffectiveness scatter plot, suggesting inconclusive results. Both the upper-right (signifying a treatment effect against higher costs) and upper-left quadrant (no treatment effect against higher costs) were equally represented within the bootstrapped ratios. In a negligible percentage of the bootstrapped results the intervention was cost-saving. The ICER based on the AUC of the SF-6D after 6 months of follow-up was even higher:  $\leq 1311/0.02 = \leq 65550$ (95% CI -684000 to 682000) per QALY gained. Since group differences at 1 yr were not statistically significant the ICER was not calculated for this time horizon.

#### Discussion

The temporary improvement of quality of life due to an adjuvant course of spa treatment (a combination of thalassotherapy, exercise and patient education) in patients with FM is associated with limited incremental costs of  $\in 1311$  per patient (or  $\in 885$ ,

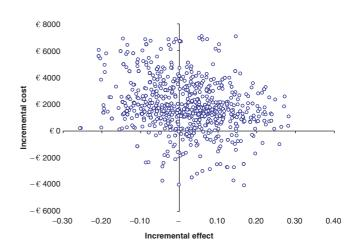


Fig. 2. Cost-utility plane: bootstrap replicates of costs per QALY gained estimated using the VAS general health after 1 yr of follow-up.

based on the more realistic cost estimate). As the intervention did not result in a noteworthy decrease in health care consumption nor in productivity loss, the incremental costs are in fact the added costs of the spa treatment programme. No conclusions could be drawn from the incremental cost–utility ratio as the 95% CI had a high range.

The two QALY measures used in this study led to differing conclusions about the effectiveness of the intervention. This can be explained by the fact that conceptual differences exist between the measurement of utilities by the VAS and SF-6D, as they are based on different elicitation methods [15]. The VAS general health is a direct measure of utility representing the individual valuation of a single health state while the SF-6D is a preference-based indirect utility measure representing a summary score of six health states. [11].

Our results showed only a few minor differences in health care consumption. The SPA group reported fewer FM-related visits to doctors. They also reported less paid household help, possibly explained by the better physical and mental condition of the patients [8]. In our study, the overall difference in health-related costs (spa treatment not included) between both groups was not significant. This is in line with previous literature. In a study comparing education and/or social support with no treatment, no differential changes in health care costs were revealed among participants in the experimental and control groups [16]. Goossens et al. [17] reported that the addition of a cognitive component to an educational intervention led to significantly higher health care costs and no additional improvement in quality of life as compared with the educational intervention alone. From these findings one may assume that the effects of the interventions in these studies were too small to cause any change in health care consumption.

Since health resource use was the same in both groups, sensitivity analysis based on other cost parameters would render the same net result and was therefore not performed. The only cost-related parameter that would directly influence costeffectiveness is the cost of the spa treatment programme.

In this respect, it should be mentioned that a price estimation of the spa treatment programme of  $\in 1526$  per patient is rather conservative. It would be more realistic to calculate the price of the spa treatment programme based on 2007 airfares and a 20% group discount, since insurance companies can obtain package deals for large numbers of patients. This would result in an estimated price of  $\in 1125$  per patient, reducing the incremental costs from  $\in 1311$  to  $\in 810$  per patient. Consequently, the ICER would be reduced to  $\in 810/0.04 = \notin 20250$  per QALY gained.

On the other hand, our study probably slightly underestimated costs as productivity losses were estimated by the friction costs approach (FCA). Huscher *et al.* [18] showed that indirect costs differ by a factor of 3, based on whether the human capital approach (HCA) or the FCA is used. However, as no significant between-group differences in absenteeism from work were found, it probably has a limited effect on the incremental costs and thus on the final results.

Among the strong points of our study is its prospective randomized controlled design as well as a minimal loss to followup. Subjects were no highly selected patients from a tertiary referral centre, allowing us to generalize the results. Both direct and indirect costs were included in the analysis. This is important, since indirect costs may account for up to 70% of total FM-related costs [6]. We used a randomization-before-consent design, in which control patients only received information concerning their part of the protocol but not the spa treatment. By doing so, we tried to avoid disappointment, which could have negatively influenced patients' willingness to participate in the study or their reporting of subjective outcome. Although the UC group was thus 'blinded' to the intervention, the SPA group could not be blinded, nor were the observers. Even so, from the way that costs were assessed we do not expect the lack of blinding to have significantly influenced our cost-related data.

This is the first study that addresses the cost-effectiveness of spa treatment in patients with FM. Although other multidisciplinary treatment programmes were shown to improve the symptoms of FM [19, 20], evidence of their cost-effectiveness is still lacking [7]. The study by Goossens *et al.* [17] addressed only the cost-effectiveness of cognitive behavioural therapy in addition to patient education, but not the combination of the two [21].

The cost-effectiveness of combined spa-exercise therapy has been studied in Dutch patients with ankylosing spondylitis [22]. The costs per QALY gained (estimated by the EQ-5D) were  $\in$ 7465 for spa-exercise therapy in Bad Hofgastein, Austria and  $\in$ 18 575 for spa-exercise therapy in a Dutch spa resort. Mean total incremental costs in the intervention groups ( $\in$ 1269 and  $\in$ 1486) were comparable with the incremental costs in our study ( $\in$ 1417) and were mainly explained by the cost of treatment. Furthermore, no important reduction in other health-related costs occurred. Given the similar mean incremental costs per patient in both studies, the higher cost-utility ratio in the present study was due to smaller effects on utilities. However, a direct comparison between studies is difficult, since different measures for utilities were used. It has been shown that the method employed to determine the utility of health states has major effects on the outcome of cost-utility studies [15]. According to Lamers *et al.* [23] the use of EQ-5D resulted in larger health gains and consequent lower cost-utility ratios although this was studied in patients with mood or anxiety disorders.

Our study aimed at providing information on costs and effects of combined spa treatment in FM. The next question will be whether the incremental costs of this treatment are acceptable. Society should consider whether a temporary improvement in quality of life is worth the incremental costs, given the fact that only a few, if any, effective treatments are available for patients with FM.

#### Rheumatology key messages

- Spa treatment for FM temporarily improves FM symptoms and health-related quality of life.
- Spa therapy is associated with limited incremental costs per patient.
- Cost-effectiveness of treatment programmes should be studied more frequently.

#### Acknowledgements

This study was funded by the Dutch Arthritis Association, grant NR 97-1-303.

The authors have declared no conflicts of interest.

#### References

- 1 Wolfe F, Smythe HA, Yunus MB *et al.* The American College of Rheumatology 1990 Criteria for the Classification of Fibromyalgia. Report of the Multicenter Criteria Committee. Arthritis Rheum 1990;33:160–72.
- 2 Mease P. Fibromyalgia syndrome: review of clinical presentation, pathogenesis, outcome measures, and treatment. J Rheumatol Suppl 2005;75:6–21.
- 3 Kaplan RM, Schmidt SM, Cronan TA. Quality of well being in patients with fibromyalgia. J Rheumatol 2000;27:785–9.
- 4 Boonen A, van den Heuvel R, van Tubergen A *et al.* Large differences in cost of illness and wellbeing between patients with fibromyalgia, chronic low back pain, or ankylosing spondylitis. Ann Rheum Dis 2005;64:396–402.
- 5 Penrod JR, Bernatsky S, Adam V, Baron M, Dayan N, Dobkin PL. Health services costs and their determinants in women with fibromyalgia. J Rheumatol 2004;31:1391–8.
- 6 Robinson RL, Birnbaum HG, Morley MA, Sisitsky T, Greenberg PE, Claxton AJ. Economic cost and epidemiological characteristics of patients with fibromyalgia claims. J Rheumatol 2003;30:1318–25.
- 7 Robinson RL, Jones ML. In search of pharmacoeconomic evaluations for fibromyalgia treatments: a review. Expert Opin Pharmacother 2006;7:1027–39.
- 8 Zijlstra TR, van de Laar MA, Bernelot Moens HJ, Taal E, Zakraoui L, Rasker JJ. Spa treatment for primary fibromyalgia syndrome: a combination of thalassotherapy, exercise and patient education improves symptoms and quality of life. Rheumatology 2005;44:539–46.
- 9 Drummond MF, O'Brien B, Stoddart GL, Torrance GW. Methods for the economic evaluation of health care programmes, 2nd edn. Oxford: Oxford University Press, 1997;305.
- 10 Hays RD, Sherbourne CD, Mazel RM. The RAND 36-Item Health Survey 1.0. Health Econ 1993;2:217–27.
- 11 Brazier J, Roberts J, Deverill M. The estimation of a preference-based measure of health from the SF-36. J Health Econ 2002;21:271–92.
- 12 Dutch Health Care Insurance Board C. Dutch guidelines for pharmacoeconomic research. Amstelveen: College voor zorgverzekeringen, 1999.
- Oostenbrink JB, Koopmanschap MA, Rutten FFH. Handleiding voor kostenonderzoek. Amstelveen: College voor zorgverzekeringen, 2000.
- 14 Koopmanschap MA, Rutten FF. The consequence of production loss or increased costs of production. Med Care 1996;34(Suppl.12):DS59–68.

- 15 Suarez-Almazor ME, Conner-Spady B. Rating of arthritis health states by patients, physicians, and the general public. Implications for cost-utility analyses. J Rheumatol 2001;28:648–56.
- 16 Oliver K, Cronan TA, Walen HR, Tomita M. Effects of social support and education on health care costs for patients with fibromyalgia. J Rheumatol 2001;28:2711–9.
- 17 Goossens ME, Rutten-van Molken MP, Leidl RM, Bos SG, Vlaeyen JW, Teeken-Gruben NJ. Cognitive-educational treatment of fibromyalgia: a randomized clinical trial. II. Economic evaluation. J Rheumatol 1996;23:1246–54.
- 18 Huscher D, Merkesdal S, Thiele K, Zeidler H, Schneider M, Zink A. Cost of illness in rheumatoid arthritis, ankylosing spondylitis, psoriatic arthritis and systemic lupus erythematosus in Germany. Ann Rheum Dis 2006;65:1175–83.
- 19 Cedraschi C, Desmeules J, Rapiti E *et al.* Fibromyalgia: a randomised, controlled trial of a treatment programme based on self management. Ann Rheum Dis 2004;63:290–6.
- 20 Lemstra M, Olszynski WP. The effectiveness of multidisciplinary rehabilitation in the treatment of fibromyalgia: a randomized controlled trial. Clin J Pain 2005;21:166–74.
- 21 Karjalainen K, Malmivaara A, van Tulder M et al. Multidisciplinary rehabilitation for fibromyalgia and musculoskeletal pain in working age adults. Cochrane Database Syst Rev 2000;2:CD001984.
- 22 Van Tubergen A, Boonen A, Landewe R et al. Cost effectiveness of combined spaexercise therapy in ankylosing spondylitis: a randomized controlled trial. Arthritis Rheum 2002;47:459–67.
- 23 Lamers LM, Bouwmans CA, van Straten A, Donker MC, Hakkaart L. Comparison of EQ-5D and SF-6D utilities in mental health patients. Health Econ 2006;15:1229–36.
- 24 Dutch Health Care Insurance Board C. Pharmacotherapeutic Compass. Amstelveen: CVZ, 2000.